

The powerful unit for effective soil stabilization TRACTOR-TOWED STABILIZER WS 250



THE POWERFUL UNIT FOR EFFECTIVE SOIL STABILIZATION

The tractor-towed stabilizer WS 250 is designed for efficient soil stabilization at a working width of 8 ft 2 in (2.5 m).

Its range of applications covers both soil improvement and soil strengthening measures.

When used for soil improvement, the tractor-towed stabilizer produces soil with good paving and compacting properties for creating embankments, slopes, backfill, or temporary access roads for internal transportation on construction sites. WWIRTGEN

When used for soil consolidation, it enables the creation of surfaces with sufficient bearing capacity for the construction of parking lots, roads, sports fields, railroad tracks, port facilities, airports, or industrial sites

The robustly engineered microprocessor-controlled spraying system guarantees precision metering of the various additives such as water, emulsion, and foamed bitumen.

WIRTGEN COLD RECYCLERS AND SOIL STABILIZERS

TRACTOR-TOWED STABILIZERS (WS SERIES)

- > Working width up to 8 ft 2 in (2,500 mm)
- > Working depth up to 20 in (500 mm)

COLD RECYCLERS AND SOIL STABILIZERS (WR SERIES)

- > Working width up to 7 ft 10 in (2,400 mm)
- > Working depth up to 22 in (560 mm)

ROCK CRUSHER (WRC SERIES)

- > Working width up to 7 ft 7 in (2,320 mm)
- Working depth up to 20 in (510 mm)

COLD RECYCLERS (CR SERIES)

- > Working width up to 12 ft 6 in (3,800 mm)
- > Working depth up to 14 in (350 mm)

MOBILE COLD MIXING PLANT (KMA SERIES)

> Mixing performance up to 265 t/h (240 t/h)

LABORATORY EQUIPMENT

WIRTGEN

OVERVIEW OF HIGHLIGHTS

Perfectly Equipped

01 Heavy-Duty Linkage

> Reliable Transmission of Power

Heavy-duty shaft drive for reliable transmission of the engine power to the milling and mixing rotor by means of an overload clutch

> Three-Point Hitch

Standardized three-point hitch tailored to field requirements

> Easy Attachment Attachment to the tractor is completed quickly in a few simple steps

02 Efficient Milling and Mixing Performance

- > Powerful Milling and Mixing Rotor Powerful milling and mixing rotor available with different toolholder systems
- > Mechanical Drive Highly efficient mechanical belt drives on the left and right
- Eccentric Milling Rotor Gearbox
 Pulley housing always remains above the ground due to eccentric milling drum gearbox
- > Quick Replacement of Cutting Tools Easy replacement of cutting tools using a pneumatic tool extractor

03 Efficient Water Metering

> Reliable Water Spraying System

Microprocessor-controlled spraying system including a heavy-duty water pump and flow meter for exact compliance with the predetermined quantity of water to be added

> Control Panel with Essential Information Intuitive operation and monitoring of added water with the integrated (ISOBUS) display on the tractor or an optional touchscreen panel

04 Effective Concept

> Adjustable Rotor Plate Adjustable rear rotor plate in extra high position

- > High Contact Pressure
 Rotor plate with high contact pressure for homogeneous mixing quality
- > Adjustable Leveling Blade Mechanically adjustable leveling blade for perfectly even surfaces
- > Adjustable Side Plate Hydraulically height-adjustable side plates left and right including mechanical retainer
- > Flexible Stone Guard Flexible stone guard at the front to protect against flying stones





BOOST UP YOUR TRACTOR TO BECOME A SOIL STABILIZER

Making a Successful Start in Soil Stabilization

Soil stabilization has been proving its worth for many decades as an economical and environmentally friendly method. The WIRTGEN tractor-towed stabilizer WS 250 enables you to transform your tractor into a perfect soil stabilizer in just a couple of simple steps.

The compact unit converts instable ground into high-quality construction material, improves compactability, and dispenses with the necessity of an expensive soil exchange. It impresses with its intelligent design and highly economical operation. The unit's low weight and compact dimensions facilitate transport from one construction site to the next.

Because of the low capital expenditure involved, the combination of towed stabilizer and tractor is ideally suited in particular for small to medium-sized construction projects.



For Top Quality Load-Bearing Soils

Efficient combination - a JD tractor and a tractor-towed stabilizer from WIRTGEN



- **01** The reliable drive concept ensures high efficiency and significantly reduces fuel consumption.
- **02** Flawless mixing results and perfect leveling are the hallmarks of the tractor-towed stabilizer.



HOOKED UP QUICKLY AND EASILY

Simple Mounting Principle

It happens every day: the tractor, used as a towing unit just a minute ago, needs to be converted into a soil stabilizer as quickly as possible. This requirement necessitates a simple yet practical attachment system for the milling and mixing rotor unit. Being geared to flexible and effective operation, the tractor-towed stabilizer from WIRTGEN offers the ideal solution. It is attached to the tractor effortlessly by means of a standardized three-point hitch, using the tractor's shaft drive at the same time to drive the milling and mixing rotor.



Easy Connection Fast and easy hitching to the tractor Reliable Power Transmission Heavy-duty power take-off

- The standardized three-point hitch complies with common international standards.
- Hook up via three-point hitch, attach top link ...
- ...connect driveshaft, and here goes!







VARIABLE STONE GUARD



Protection against Flying Stones Height-adjustable stone guard


Protection Against Flying Stones

The rotor housing is additionally equipped with a variable stone guard at the front. The stone guard protects against flying stones and reduces the development of dust. The unit is adjustable in height hydraulically and can be adapted to site conditions.




01 The stone guard is proving its worth in operation: no flying stones and less dust.

02 - 03 The stone guard consists of fatigue-resistant hard rubber and can be adjusted to the stabilizer's current working depth.




EFFICIENT MECHANICAL BELT DRIVE

High Efficiency Mechanical belt drive Lower Diesel Fuel Consumption Smart drive train concept



01 Powerful belt drive for full power at working depths of up to 20 in (500 mm).



Translating Power into Productivity

The success of our tractor-towed soil stabilizer is guaranteed by its ability to thoroughly mix even the heaviest soils. This is ensured by the powerful, mechanically driven milling and mixing rotor, which homogenizes the material effectively across the full working width and evenly mixes in the pre-spread binding agents, such as lime or cement. Belt drives are arranged on both sides of the milling and mixing rotor. This dual drive concept is very efficient in translating engine power into milling performance. In addition, the eccentric rotor gearbox causes the pulley housing to always remain above the ground.

The stabilizer's intelligent drive concept has the positive side effect of reducing the tractor's fuel consumption. The spring-loaded belt tensioner ensures optimum transmission of power at all times.

LOTS OF KNOW-HOW IN THE MILLING AND MIXING ROTOR

Wear-Resistance and Long Service Life HT22 PLUS HD

Quick Pick Replacement Pneumatic pick ejector

Geared for Tough Operations

The milling and mixing rotor - core element of the tractor-towed stabilizer - can optionally be equipped with the tried-and-tested quick-change toolholder system **HT22** *PLUS HD* for tough everyday operation on the construction site. With this system, WIRTGEN builds on its experience of many years in cutting technology. A precisely defined arrangement of the cutting tools on the rotor ensures smooth machine behaviour and perfect milling and mixing results. Additional marks in favour of this system are optimum tool rotation, extremely low wear and tear, easy tool replacement, and easy monitoring of the degree of wear of the upper toolholder parts. The intelligently arranged toolholders allow sufficient space for the material to be stabilized. The mode of operation minimizes material stress, which extends the useful life and improves the profitability of the entire machine. The pneumatic tool extractor and easily accessible rotor enable cutting tools to be replaced quickly and conveniently.




- **01** Ample storage space for tools or wearing parts.
- 02 The quick-change toolholder system HT22 PLUS HD significantly reduces operating costs of the machine.
- **03** If required, the innovative, extremely long-life WIRTGEN **WCC** *PLUS* flat picks with high impact-resistance can be fitted for working in rocky soils.
- **04** Basic model with welded toolholders HT9.










EFFICIENT WATER METERING

Reliable Water Spraying System

The ruggedly-engineered, microprocessor-controlled water spraying system includes a water filter, a centrifugal pump, a flow meter, and spraying nozzles and enables the precise addition of water (7.9 - 159 gal/min (30 - 600 l/min)) during the mixing process. The high-precision water spraying system, enables the setting of the required optimal moisture content for further soil treatment and enormously expands the range of possible applications. Up to ten spraying nozzles (selectable in pairs) enable the realization of a variety of working widths In addition, two different, easily exchangeable, nozzle types provide the ideal spraying pressure.

Control Panel With Essential Information

A separate, 8.4", touchscreen display for monitoring and metering water quantities is available for tractors that have no on-board display or a display that is too small. This makes entering parameters particularly convenient and easy.



Precise Water Metering Microprocessor-controlled water spraying system

Everything under Control

Control panel with essential information

The clear and logical layout of the menu enables the operator to check the process parameters and, if necessary, quickly and easily adjust the respective values.

If the tractor-towed stabilizer is connected up to the ISOBUS system of the tractor, the advance rate and milling depth values can be automatically taken into consideration in the metering process. Job data are recorded in the machine control system of the tractor-towed stabilizer and can also be reviewed on the display.







- **01** The water spraying system enables precise and constantly monitored water addition settings.
- **02** Easy input, checking, and adaptation of ...
- **03** ... process parameters via the 8.4" touchscreen display.

SIDE PLATES MOVING ON SKIDS PREVENT PERFORMANCE LOSSES

Excellent Performance Characteristics

Height-adjustable side plates enable only the milling and mixing rotor to penetrate the soil down to the specified working depth right from the start. The intelligent design prevents the side plates from sapping power needlessly as a result of being pulled through the recycled material. The power provided by the tractor is used entirely to drive the milling and mixing rotor. If required, the operator can raise the side plates via hydraulic cylinders. The current working depth can be monitored conveniently from the tractor's cab at all times via the digital milling depth indicator. Side plates comprising a mechanical retainer can be installed at the tractor-towed stabilizer at the customer's request. The retainers can be adjusted manually and ensure compliance with the specified working depth. In this design, the three-point hitch of the tractor is in floating position, and the tractor-towed stabilizer moves on the skids. A typical example of use is the stabilization of agricultural roads at a consistent working depth of 10 in (25 cm).



Maximum Productivity Side plates on skids

- **02** Combined with a mechanical retainer, the side plates guarantee a consistent working depth.
- **03** The hydraulically height-adjustable side plates allow the milling and mixing rotor to penetrate the soil immediately.
- **04** The lifting side plates move over the surface on skids regardless of the working depth.







HOMOGENEOUS MIXING QUALITY GUARANTEED

Adjustable Rotor Plate

The WIRTGEN tractor-towed stabilizer WS 250 is the most powerful stabilizer in its class. This is attributable, to a significant extent, to the mixing chamber which has been designed in line with field requirements and greatly contributes to the homogeneous mixing of binders and soil. The rotor housing design and high position of the rotor plate have been perfectly tailored to the powerful milling and mixing rotor. Hydraulic cylinders and springs at the rear rotor plate ensure optimum contact pressure. These features ensure an optimum quantity of construction material in the mixing chamber at all times and also create an even surface behind the tractor-towed stabilizer.

WIRTGEN stabilizers are the ideal candidates also for homogenizing soils averse to compaction, such as non-uniform soil mixtures.



01 - 02 The rotor plate can be precisely adjusted to requirements.





FINISHING WITH A PERFECT SURFACE



Perfect Finish

Following thorough mixing, the soil is leveled across the full width by the permanently pre-tensioned rotor plate which is fitted with an adjustable leveling blade. This design ensures that an optimum quantity of construction material mix is in the mixing chamber at all times, and additionally creates an even surface behind the tractor-towed stabilizer. The working depth is set via the tractor's rear power lift. Powerful hydraulic cylinders and springs with high spring rate ensure steady contact pressure at the rear rotor plate. Depending on the working depth and type of soil to be stabilized, the angle of the leveling blade to the rotor plate can additionally be adjusted manually to ensure optimum distribution of the material at all times.

After compaction by suitable rollers, the stabilized soil meets the specified quality standards.

Homogeneous Mixing Quality High contact pressure of the milling drum flap Perfect Evenness Adjustable leveling blade



- The combination of rotor plate with spring assembly and adjustable leveling blade guarantees optimum results.
- Adjustment of the leveling blade is effected mechanically via slotted holes.
- Long spring assemblies ensure optimum contact pressure of the rotor plate.





SOIL IMPROVEMENT - PRODUCING SOIL SUITABLE FOR COMPACTION

For Better Quality

Whether heavy, coarse-grained or sandy subgrade material: the tractor-towed stabilizer can be relied on to convert it into soil that is highly suitable for placing and compacting. If too coarse, the material to be stabilized is crushed in the mixing chamber by the milling and mixing rotor. Soft soil is covered with lime spread by, for instance, a binder spreader prior to treatment. Subsequent homogeneous mixing by the milling and mixing rotor causes the lime to remove the excess humidity from the soil. In earthmoving operations, soil improvement pays off in the construction of, for instance, dams or embankments, backfilling or site haulage roads. Soil improvement has shown itself to be eminently suitable also for landfills with clayey subsoils. Soil processed with suitable binding agents is practically unsusceptible to water and offers optimum conditions for further compaction.



24 | 25

- Soil improvement using lime reduces the water content in excessively moist or wet soil ...
- ... in order to improve its compactability.







SOIL STABILIZATION -A FOUNDATION TO BUILD ON

Groundwork for Heavy Loads

Soil stabilization with added binding agents like cement is a patent remedy for increasing the long-term resistance against stresses resulting from traffic and weather conditions. The cement is pre-spread by, for instance, a binder spreader and is then thoroughly mixed with the soil by the milling and mixing rotor. Soil stabilization produces a ground of permanently high bearing capacity, strength and excellent resistance to frost. Soil stabilization guarantees a permanently high degree of volume stability. Analyses and samples taken on site confirm that the specified targets have been met.

The stabilized surfaces are ideally suited for the construction of parking lots, roads, sports grounds, track beds, harbour docks, airfields and industrial facilities.



- **01** In soil strengthening, permanently load-bearing soil is produced in the mixing chamber.
- **02** Binder spreaders from Streumaster are perfectly suited to work in tandem with our soil stabilizers.





The tractor-towed stabilizer WS 250 is designed for efficient soil stabilization at a working width of 8 ft 2 in (2.5 m). When used for soil improvement, the tractor-towed stabilizer produces soil with good paving and compacting properties for creating embankments, slopes, backfill, or temporary access roads for internal transportation on construction sites. When used for soil consolidation, it enables the creation of surfaces with sufficient bearing capacity for the construction of parking lots, roads, sports fields, railroad tracks, port facilities, airports, or industrial sites.



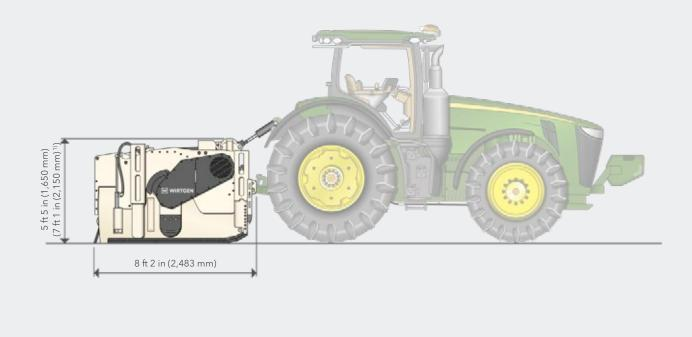
TECHNICAL SPECIFICATIONS WS 250		
Milling and Mixing Rotor		
Working width max.	8 ft 2 in (2,500 mm)	
Working depth	0 to 20 in (0 to 500 mm)	
Drum diameter with tools	3 ft 7 in (1,080 mm)	
Drum speed	210 rpm	
Transport Dimensions		
Dimensions (L x W x H)	8 ft 2 in x 9 ft 6 in x 5 ft 5 in (2,483 x 2,900 x 1,650 mm)	
Tractor Requirements		
Minimum engine power	> 220 kW / 300 PS / 295 HP	
Recommended engine power	> 250 kW / 340 PS / 335 HP	
Recommended traction drive	continuously variable 0 - v _{max}	
Max. output at the driveshaft	280 kW / 381 PS / 511 HP	
Loading weight, front	5,512 lbs - 6,614 lbs (2,500 - 3,000 kg) (3,968 lbs (1,800 kg) for JOHN DEERE 8R series)	
Driveshaft	with internal toothing 1 $^{3}/_{4}$ ", 20 or 6 teeth $^{1)}$	
Driveshaft speed	1,000 rpm	
Rear power lift	three-point, categories 3 and 4, DIN / ISO 730-1	
Power Beyond- / - load-sensing hydraulic connection system, unpressurized return flow ²⁾	yes	
ISO-Bus ²⁾	yes	
Additional Valves Required at Rear of Towing Vehicle (four in all)		
Additional valve for rear rotor plate	yes	
Additional valve for front stone guard	yes	
Additional valve for upper hydraulic link (optional)	yes	
Additional valve with floating position for left and right side plates	yes	

TECHNICAL SPECIFICATIONS WS 250	
Weight of Basic Machine	
Empty weight with standard equipment, without fluids	11,200 lbs (5,080 kg)
Operating weight, CE ³⁾⁴⁾	11,376 lbs (5,160 kg)
Maximum operating weight (incl. full range of equipment)	12,566 lbs (5,700 kg)
Additional Weight	
Operator and Tools	
> 4 pick containers	221 lbs (100 kg)
Optional Milling and Mixing Unit Instead of Standard	
> Movable side plates on the milling and mixing rotor housing without a milling depth stop	-551 lbs (-250 kg)
Optional Milling and Mixing Rotor Instead of Standard	
> Milling and mixing rotor FB2500 HT9 LA35 D22 with 96 picks	-287 lbs (-130 kg)
Optional Injection System / Addition of Binders Instead of Standard	
 > Single spraying system (FB2500) with spraying bar for water (159 gal/min (600 l/min)), ISO 7241-1-A controller connection 	485 lbs (220 kg)
> Accessories for single spraying system (included in scope of delivery for the option)	154 lbs (70 kg)
Optional Additional Equipment	
> Dimensionally stable 3" suction hose, 13 ft 1 in (4 m) for water with a DIN 14322 - DN 75-B hose coupling	33 lbs (15 kg)
> Connecting rod for pushing a tanker (1.6 in / 2 in (40 mm / 50 mm lugs))	110 lbs (50 kg)
> Hydraulic top link for trailer drawbar standard	124 lbs (56 kg)
> Driveshaft P600 1¾" including splined shaft with 20 teeth	93 lbs (42 kg)
> Driveshaft P700 1% " including splined shaft with 6 teeth	154 lbs (70 kg)

¹⁾ Driveshaft needs to be dimensioned in accordance with the tractor's engine power (length depending on equipment combination)
 ²⁾ Only with single spraying system option
 ³⁾ Machine weight, half-full tanks, vehicle tool kit, excluding optional equipment
 ⁴⁾ Note: with P600 cardan drive shaft, without upper hydraulic link

SIDE VIEW WS 250

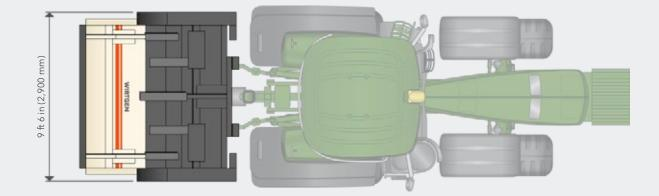
Configuration without water spraying system, with milling depth stop



¹⁾ with water spraying system

TOP VIEW WS 250

Configuration without water spraying system, with milling depth stop



STANDARD EQUIPMENT WS 250

Basic Machine	_
> Stabiliser for mounting on tractors with rear three-point linkage for ISO 730-1 category 3 (cat. III) and category 4 (cat. IV)	
Milling and Mixing Unit	
> Movable side plates on the milling and mixing rotor housing with milling depth stop	
Milling and Mixing Rotor	
> Milling and mixing rotor FB2500 HT22 PLUS LA40 D22 with 106 picks	
Machine Control and Leveling System	
> The working depth is set using the tractor's rear power lift	
> The rear rotor plate is adjusted hydraulically from the tractor	
> The rotor plate is additionally fitted with a leveling blade with adjustable spring pre-loading	
> The stone guard is adjusted hydraulically from the tractor	
> Mechanical drive via tractor drive shaft (drive shaft speed 1,000 rpm), bevel gearbox, belt drive on both sides, each with a four-groove power belt, automatic belt tensioner and spur gearbox	
Miscellaneous	
> CE Declaration of Conformity	
> Standard painting in RAL 9001 (cream)	
> Splined shaft with external toothing, 20 teeth	
> Coupling device for coupling the stabiliser to a tractor	

OPTIONAL EQUIPMENT WS 250	
Milling and Mixing Unit	
> Movable side plates on the milling and mixing rotor housing without a milling depth stop	
Milling and Mixing Rotor	
> Milling and mixing rotor FB2500 HT22 PLUS LA40 D20 with 106 picks	
> Milling and mixing rotor FB2500 HT22 PLUS LA40 D22 with 82 picks WCC PLUS and 24 D22 round-shank picks	
> Milling and mixing rotor FB2500 HT9 LA35 D22 with 96 picks	
Injection System / Addition of Binders	
> Single spraying system (FB2500) with spraying bar for water (159 gal/min (600 l/min)), ISO 7241-1-A controller connection	
> Additional spraying system control screen	
Miscellaneous	
> Painting in one special color (RAL)	
> Splined shaft with external toothing, 6 teeth	
> Linkage device for John Deere tractors with additional hydraulic top link	
> Driveshaft P600 1¾" including splined shaft with 20 teeth	
> Driveshaft P600 1¾" including splined shaft with 6 teeth	
> Driveshaft P700 1¾" including splined shaft with 20 teeth	
> Driveshaft P700 1¾" including splined shaft with 6 teeth	
> Hydraulic top link for trailer drawbar standard	
> Pneumatic hammer with pick extractor / inserter	
> Dimensionally stable 3" suction hose, 13 ft 1 in (4 m) for water with a DIN 14322 - DN 75-B hose coupling	
> Connecting rod for pushing a tanker (1.6 in / 2 in (40 mm / 50 mm lugs))	

Standard equipment
 Standard equipment, can be replaced with optional equipment if desired
 Optional equipment





WIRTGEN AMERICA Inc.

6030 Dana Way Antioch, TN 37013 USA

P: (615) 501-0600 F: (615) 501-0691

www.wirtgen-group.com/america



For further information, please scan the code.

The WIRTGEN GROUP Branch of John Deere GmbH & Co. KG, WIRTGEN GmbH and their affiliated companies protect their intellectual property. In particular, the WIRTGEN GROUP Road logo, the names WIRTGEN, VÖGELE, HAMM, KLEEMANN, BENNINGHOVEN, CIBER, and WITOS, the designs "zigzag toolholder", "yellow-red track pad", and "ornamental milling drum flange", and numerous other product and system names are registered trademarks in many countries. All details, illustrations, and texts are non-binding and may include special equipment. We reserve the right to make technical changes without prior notice. Performance data are dependent upon actual operational conditions. © WIRTGEN GmbH 2024. No. WX3214898 US-04/24 - V00